Special issue: Teaching case studies on: Entrepreneurship in Times of Crisis.

# Resilience through Entrepreneurial Storytelling in Extreme Contexts: A Case Study of a Pharmaceutical Company in the Palestinian Territory

THE INTERNATIONAL JOURNAL OF ENTREPRENEURSHIP AND INNOVATION

The International Journal of Entrepreneurship and Innovation I-17 © The Author(s) 2022 © ① ③ Article reuse guidelines: sagepub.com/journals-permissions DOI: 10.1177/14657503221074576 journals.sagepub.com/home/iei



# Radi Haloub D University of Huddersfield, UK

Grace Khoury

Birzeit University, Palestine

# Asem Masri

Palestine Islamic Bank, Palestine

#### Abstract

This case presents how entrepreneurial storytelling assists entrepreneurs in attracting new investors, pursuing innovation and developing resilience in the Palestinian Territory. It also examines the role of entrepreneurial storytelling in eluding political crises and supporting the CEO's vision to adapt changes in the political environment. Moreover, this case explains how entrepreneurs respond to local competitors who operate in the same uncontrollable and unpredictable environment. The case is written based on three semi-structured interviews (total seven hours) with the Chief Executive Officer<sup>1</sup> of Pharmacare Pharmaceuticals Public Limited Company (PCP)<sup>2</sup>: Mr Bassim Khoury (BK). PCP is the third Palestinian pharmaceutical company in terms of turnover in 2021, with more than 100 products and 330 employees, and is the first company in the Palestinian Territory to expand internationally in 22 countries.

#### **Keywords**

Entrepreneurial storytelling, Innovation, Internationalisation, Palestinian territory, Resilience

# **Learning outcomes**: this case gives students the opportunity to

- (a) Analyse how entrepreneurial storytelling can sustain performance during political crises and offer alternatives to overcome frequent changes in the environment?
- (b) Define the role of innovation in sustaining entrepreneurs' performance in an extreme environment?

### Introduction

This case explains the role of entrepreneurial storytelling (Garud et al., 2014; Lounsbury and Glynn, 2001) of a small pharmaceutical company operating in the Palestinian Territory on an entrepreneur's ability to develop resilience and cope with the challenges as part of their entrepreneurial activities (Manning et al., 2019).

The stories are the symbols that organisations use in written language or verbal expressions (Trice and Beyer, 1993) and include transitions and event sequences in plot line(s) (Bruner, 1990). They are "alternative forms of communications" for entrepreneurs (Aldrich and Fiol, 1994: 652), that introduce the unknown entrepreneurs to external audiences (Lounsbury and Glynn, 2001). The appealing and coherent stories are distinctive assets and resources that can minimise the impact of uncertainty during complicated and nonlinear proves of entrepreneurial venture formation (Lounsbury and Glynn, 2001). The stories guide entrepreneurs to accomplish the expectations of

**Corresponding author:** 

Radi Haloub, Business School, Department of Management, University of Huddersfield, Queensgate HDI 3DH. Email: R.haloub@hud.ac.uk

stakeholders (Martens et al., 2007) "to confront many unforeseeable obstacles as their entrepreneurial journeys unfold" (Garud et al., 2014: 1489) to become more resilient.

The potential effect of ambiguous and cognitively complex societal environment on entrepreneurial storytelling is an area of interest to scholars in the field. For example, Markowska and Lopez-Vega state "context and entrepreneurship are intertwined [and] in some contexts, the ability to craft a compelling regional identity story may become crucial for enacting entrepreneurial action" (2018: 282). Hence, entrepreneurial stories and activities vary among different business environments (Glaeser and Kerr, 2009) to build a context-dependent resilience strategy.

Resilience is an interaction process between individuals and situations to stay effective in the face of uncertainty (Cooper et al., 2013), and resilience research in entrepreneurship is still at preliminary stages in certain contexts (Duchek, 2018). Becker and Kabongo argue that studying "entrepreneurial resilience is particularly needed in developing economies because entrepreneurs face additional and dramatic adversity, including general economic and political hardships and specific difficulties in the daily operations of managing a business" (2020: 116).

The impact of environment on entrepreneurial strategies is incessant and evolutionary in nature (Aldrich and Martinez, 2001). For example, the environment offers various economic (McMullen et al., 2008) and cultural resources (Thomas and Mueller, 2000), and impacts on the way through which various bricolage approaches emerge (Baker and Nelson, 2005). The latter refers to creating "something out of nothing" (Baker and Nelson, 2005: 330), where entrepreneurs use every possible resource and "refuse to accept such limitations [from the environment] and instead engage in experimenting with and improvising solutions and observing what works" (Alvi et al., 2019: 290).

Entrepreneurs develop new strategies to sustain their competitive advantage in turbulent environments by attracting investors and utilizing external resources. For example in volatile contexts, strategic alliances can encourage innovation, strengthen companies' resources, reduce costs and mitigate risks (Khoury et al., 2021). This case considers how entrepreneurial storytelling can attract investors to sustain performance of an enterprise that operates in the Palestinian Territory as an example of an extreme environment.

Hannah et al. (2009) define the extreme environment as a place "where one or more extreme events are occurring or are likely to occur that may [affect or] exceed the organization's capacity to prevent and result in an extensive and intolerable magnitude of physical, psychological, or material consequences" (p. 898). The Palestinian Territory of the West Bank and Gaza faces unique and extreme challenges (Izraeli, 1997), which affect the ability of entrepreneurs to make decisions (Alvi et al., 2019). Thus, the entrepreneurial assessment of an opportunity in such environment is distinctive when compared with less turbulent contexts. For example, entrepreneurs reconcile the uncertainty of institutional environment (Baker et al., 2005) to identify their strategic choices and shape their trajectory. In such context, challenges for entrepreneurs must be addressed at an individual or micro-level to encounter uncontrollable external factors (Dacin et al., 1999).

In this case, we argue that in extreme environment the entrepreneurial storytelling can attract local and international investors, contribute to the strategic choices, enhance resilience and provide motivation to search for alternatives such as product innovation and internationalisation as will be seen in the PCP case. It also explains how entrepreneurs in an extreme environment mobilize their activities using their stories to identify opportunities and sustain their existence. Our argument is summarised in Figure 1.

This case is divided into four parts; the first part illustrates an overview of the Palestinian Pharmaceutical Industry. The second part presents PCP followed by the Palestinian context, and the last part covers the teaching notes.

# The Industry: Palestinian Pharmaceutical Industry

In the 1960s, the Palestinian pharmaceutical market suffered from shortages of medications and pharmaceutical equipments due to political issues. After the Arab-Israeli war that ended in the occupation of West Bank and Gaza Strip in 1967 (BBC, 2020), Israel started to promote its own generic<sup>3</sup> medicines and the imported medicines by Israeli traders to serve the demand of Palestinian Territory. Several local generic pharmaceutical firms were established to serve the Palestinian market and manufacture low-cost medicines.

In 2017, the overall market value of the Palestinian Pharmaceutical Industry was  $160 \text{ million}^4$  and the market is divided between locally produced pharmaceuticals (52.5%) and foreign and Israeli pharmaceuticals (47.5%), as presented in Table 1.

According to Abu Rjailah (2019) "the pharmaceutical sector remains a key sector in the Palestinian economy" (p. 1). However, it "suffers from various hindrances" (Almi, 2012: 11), which affect the costs of supply chain and eventually the prices of locally produced medicines in the country settings (Seiter, 2010; Towse et al., 2012). For example, the Palestinian pharmaceutical companies pay the costs of annual licensing of imported raw materials, shipping medicines in bulk through Jordan and back-to-back deliveries to and from the West Bank to Gaza Strip.

The variations in the population's socio-economic status (such as GDP and average income) between Israel and the Palestinian Territory is largely overlooked (Almi, 2012), which has impacted on prices of foreign-manufactured

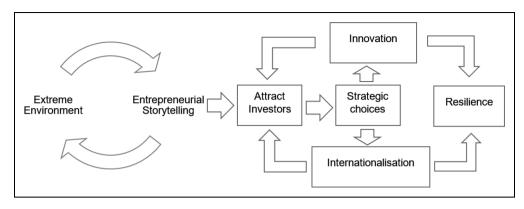


Figure 1. Summary of the case arguments (the theoretical framework)

medicines<sup>5</sup> in the Palestinian Territory and rendered them substantially higher than they should be (Keuffel, 2019). Moreover, the lack of Palestinian ownership of public healthcare policies and absence of diplomatic relations limit trade agreements with Palestinian pharmaceutical industry, licensing and exporting medicines (Keuffel, 2019; Abu Rjailah, 2019). For example, the Palestinian Ministry of Health employs rules and regulations that were adapted from different sources such as Jordanian Food and Drug Administration (JFDA), Egyptian health regulatory body and the British Mandate to govern the health sector and drug registration (Makhool, 1999).

As mentioned in Table 1, there are four local Palestinian pharmaceutical companies: Jerusalem Pharmaceutical Co, Birzeit Pharmaceutical Co, Beitjala Pharmaceuticals and Pharmacare Public Limited Company (PCP). Table 2 provides an overview of these companies, and they represent 94% of the local Palestinian companies (Abu Rjailah, 2019; Palestinian Federation of Industries, 2009).

# The case: Pharmacare Public Limited Company (PCP)

PCP was established to manufacture and distribute pharmaceutical goods by a small group of Palestinian entrepreneurs in 1985 in the Palestinian Territory. The company was initially led by the late Subhi Khoury (SK), followed by his son Basim Khoury (BK), the present CEO. PCP specialises in the development, production and marketing of generic and branded pharmaceuticals; as well as local distribution of products that are manufactured by multinational pharmaceutical companies. Furthermore, PCP operates through networks of subsidiaries, and has penetrated the European Union (EU) and other international markets as will be presented in this case.

# Subhi Khoury (SK): The founder of PCP

SK felt responsible toward the Palestinian society, and he aimed to support their existence and satisfy their needs.

Prior to PCP, SK started his first small pharmaceutical manufacturing company in Jordan in 1962. After the Arab-Israeli war in 1967 (BBC, 2020), SK felt the need to launch a generic pharmaceutical company to serve the demand for medicines in the Palestinian Territory. This was a devoted mission to support Palestinians after the war due to the closure of borders with neighbouring Arab countries and difficulties of transporting goods, including pharmaceuticals, after 1967. In 1973, SK founded and led Birzeit Pharmaceutical Company, as CEO and Chairman, until it was taken over by other shareholders in 1984. Later, he launched PCP, which became an active player in the market.

His story at Birzeit Pharmaceutical Company and his vision attracted many entrepreneurs to work and invest in PCP. Since its establishment in 1985, PCP's mission statement reflected an obligation to society: "Pharmacare is committed to fulfil its obligations to society and to the environment by producing high quality pharmaceutical products at affordable prices in order to help preserve and improve quality of life". With the changes in the direction and expansion of product portfolio, which took place over years, the mission and vision statements were updated in 2012, and it states "to help attain national medicine security by providing high quality essential and complimentary medicines and to contribute to the national economy by qualifying the local human resources in-order-to produce and export pharmaceuticals" Figure 2 is main office of PCP in the Palestinian Territory.

# Bassim Khoury (BK): CEO since 1999

SK raised his son, Bassim Khoury (BK), to carry his story and passion, and sustain the active contribution of PCP to the Palestinian economy and industry. BK earned his pharmacy degree in the United States (US), and he was exposed to numerous manufacturers in the US and EU. The inspiration of his late father in supporting society is inherited by his family and BK is devoted to pass it on to future generations. He explains: "back in 1985, PCP was an inspiring

Palestinian Pharmaceutical mar (2017)*	ket	Private	Others**	Birzeit	Jerusalem	PCP	Beit Jalla	Other local Palestinian companies
Overall market size	160	100	60					
Local Palestinian companies	84	60	24	27.72	26.04	15.96	9.24	5.04
Foreign and Israeli companies	76	40	36					

Table 1. Palestinian Pharmaceutical Market in 2017 (Abu Rjailah, 2019).

\* All values in (US\$ + 000,000).

\*\* Tender sales.

story about the creation of a company under extreme impediments and constraints which managed to succeed and win market share... it was never a giving up project, and the aim was to support local people and economic development in Palestine. My late father started from scratch after becoming a refugee in 1948, his story did not only inspire me and my sons, but also inspired many entrepreneurs in Jordan and Palestine".

BK continues the same legacy of his dad to sustain PCP performance, by gaining international recognition for its products, initiating international expansion strategies, attracting investors and developing innovative products.

#### Quality: International Inspection

SK and BK focused on Good Manufacturing Practices (GMP) and Quality Assurance (QA) to differentiate their products from local rivals. In the early nineties, experts in the pharmaceutical industry from France inspected the local Palestinian pharmaceutical companies, and PCP was ranked first in terms of quality manufacturing. This was a learning curve for PCP to understand processes of international inspection, and similarly encouraged international recognition of PCP's products. PCP succeeded in obtaining the European Good Manufacturing Practice (EU-GMP) certificate in 2008 to export its medicines to EU. This was critical for PCP to become an internationally recognised company as BK explains: "this was a dream comes true to our company, we were the first and only company to achieve this! which proved to be good to maintain our business through another income stream generated from international sales". BK's vision was supported by PCP Board of Directors, shareholders and employees, as international recognition of quality provides an opportunity to sustain the growth of the company.

# Ready for an Alternative Strategy: International Expansion

BK focused on penetrating international markets as an alternative strategy to circumvent the unstable local political environment in the Palestinian Territory. However, there are limitations to accessing external markets, such as the import and export law and meeting stringent international standards of quality manufacturing. PCP's first shipment of pharmaceuticals was to Russia and Belarus in 1993, followed by a few shipments to different countries in various regions. In 2010, PCP launched Pharmacare Premium Malta (PCM) as a Palestinian Company (Figure 3) that operates outside the Palestinian Territory to overcome local and regional political instability. This was a core investment after obtaining the EU-GMP for PCP in the Palestinian Territory, BK says: "Pharmacare Premium Malta (PCM) is an EU-GMP approved site with optimum quality and performance and leading technology focusing on high potency products, which is a niche sector with limited players"

#### Attracting Investors and Partners

SK and BK focused on building a network of investors in the pharmaceutical field in order to construct their succession stories as tools for making sense of events. Their participation in global conferences and activities made them professionally visible to regional and international investors.

In 1999, the company was engaged in equity finance through cooperation with Michael Wirtz and his family (owners of Grunenthal© GMBH), a German Pharmaceutical Company. The Wirtz family currently<sup>6</sup> owns 26% of PCP shares, and this is the only foreign direct investment in pharmaceutical industry in the Palestine Territory. The cooperation with Grunenthal and the Wirtz family strengthened the transfer of technology and knowledge and granted the right for PCP to manufacture and distribute some of Grunenthal products in the Palestinian Territory. This ensured continuous growth in PCP's sales and enhanced its ability to overcome political and competitive challenges.

Building such an investment increased the confidence of new investors and attracted regional and global pharmaceutical companies to invest in PCP. For example, PCP established a joint venture with Hikma Pharmaceuticals (Jordan) in 2018 and started Hikma-Care Unit (HC), which aims to manufacture and distribute under-licence products in the Palestinian Territory. Moreover, in 2018, PCP managed to penetrate the Iraqi market by investing in the Iraqi Pharmaceutical Industry (IPI). These partnerships created a solid foundation for geographical expansion in different regions.

Company	Established in	Employees*	Became Public Number of Employees* shareholding products*	Number of products*	Overseas expansion*	Paid-in Capital investment (\$ + 000,000)	Partnership*
Jerusalem Pharmaceutical Co	1969	500+	1978	400+	Facilities in Jordan, and Algeria and have existence in 20 countries.	18	
Birzeit Pharmaceutical Co	1974	364+	1979	300	Exports overseas It is the largest player in the market	19.38	
Beitjala Pharmaceuticals	1970	225	2013	l 60+	Some MENA countries and South East Asia	0	Subsidy Group in Jordan
Pharmacare PLC Listed	1985	330	1986	220+	Distribute to 22 countries. Facility In	8.6	Grunenthal GmbH of Aachen
in Falestine stock Exchange in 2013					Mata selling to EU & world markets. The Iraqi Pharmaceutical Industry (Baghdad) of which Pharmacare owns 10%.		owns a stake in PCF. HikmaCare (HC): a joint-venture agreement with Hikma Pharmaceuticals

<i>a</i> i	
are	
it s	
arke	
Ĕ	
ocal	
Je l	
oftl	
4%	
it 9.	
ser	
epre	
atr	
s th	
unie	
шb	
8	
tical	
cen	
rma	
pha	
ian	
stin	
Pale	
ain	
Ë	
f th	
⊙ ≥	
-vie/	
Ver	
0	
le 2	
Tab	
•	•

\* Data until 2021.



Figure 2. The main office of PCP in the West Bank - the Palestinian Territory.

#### Innovation and Internal Adaptation

BK has the ambition to develop PCP's product portfolio. Currently, PCP is the first company in the Palestinian Territory that has Soft Gel Facility to manufacture soft gel capsule since 2018. Moreover, PCP launched medicines for chronic diseases, such as hypertension, diabetes and lipid lowering agents, where such products provide sustainable streams of revenue.

In 2020, PCM focused on penetrating the oncology market and managed to register five new generic oncology products that are considered as high-opportunity products. The launch and market development of PCP is illustrated in Figure 4.

In 2019, PCP went through internal turbulence due to the need to adapt changes within the environment it operates in. BK states: "we did not realise the growth that we were going through, it was very fast to cope with all changes and international expansions, and we did not pay enough attention to the demands of our local employees, but we learnt from this mistake and corrected our internal strategy and Human Resources policies". It is also important to highlight that PCP's international expansion was unique and employees in the Palestinian Territory were not physically and mentally prepared to absorb the required changes. BK explains: "we were Pharmacare family and we found ourselves expanding massively, and we were not fully prepared for such a stage."

#### Competition and Performance

There has been an increase in the market share of local pharmaceutical companies between 2013 and 2017 (44% to 53%, respectively), which is justified by an increase inpatients', hospitals', and doctors' trust in using locally-manufactured medicines (Abu Rjailah, 2019). At the same time, the increase in the Palestinian population since 1994 to 2018 (2.5 million to 5 million, respectively) increased the demand for pharmaceuticals in general (Palestinian Central Bureau of Statistics, 2019). The financial performance of PCP and its competitors issummarised in Table 3 based on the preliminary financial data disclosed on Palestine Exchange website. As shown below, PCP is the only company to have a growth in net profit between years 2019 and 2020, to become second in terms of return on assets.

Changes in the political environment in the Palestinian Territory since 1960s reduced the attractiveness of the local pharmaceutical market, but BK highlighted "*political turbulence can be a threat, but it is not all bad because it decreased the number of players in the market*". The entrepreneurial storytelling of SK and BK attracted investors and motivated employees to support their decisions, and this sustained PCP orientation to overcome political obstacles. PCP's story is a source of motivation to investors and employees that created strategic alternatives to PCP at each stage. The next part covers the Palestinian context.

# Palestinian Context: Politics, Economy, and History

Due to the nature of pharmaceutical industry, the changes in the political environment have had a direct impact on the import of raw materials, logistics, distribution of medicines and health services in the country. BK said, "you can't separate pharmaceutical industry from politics, they are deeply linked to each other".

From an economic point of view, starting up businesses in the Palestinian Territory is very challenging due to lack of control on borders and resources, and restrictions on the mobility of goods and people. Recently, the Israeli West Bank barrier (or The Wall) increased the cost of



Figure 3. Pharmacare Premium Ltd. Malta (PCM)

movement; this has been detrimental to the Palestinian economy and has impeded economic growth and long-term competitiveness (Kock et al., 2012). The World Bank (2013) estimated an increase in Palestinian GDP by 32% in 2011 if Israel lifted restrictions of movement in the Palestinian Territory.

### The History Since 1948

From a historical point of view, the Palestinian market faced high turbulences originating from political issues that hindered entrepreneurs from starting up new ventures. The first Intifada<sup>7</sup> (or uprising) in 1987 has led to the first change in the Palestinian political representation after a long period of Arab-Israeli conflict since 1948. The uprising created an opportunity for the Palestinian Liberation Organisation (PLO) to solidify its political influence on the Palestinian Territory, and also pushed Jordan to cut its legal ties with the West Bank<sup>8</sup> (Leopardi, 2020). This, consequently, put administrative risks on the PLO to manage the economy, while handling the Palestinian-Israeli conflict. Figure 5 explains the changes in political environment in the Palestinian Territory since 1967.

# Oslo I and Oslo II

Oslo talks went into two stages since 1991; *Oslo I* and *Oslo II*. First Oslo Accord was signed between PLO and Israel in 1993, which is a declaration of Principles on Interim Self-Government Arrangements. Whereas Oslo II is an interim Agreement on the West Bank and Gaza Strip, and it was signed in 1995.

Paris Protocol is a customs union agreement enacted in 1994 between PLO and Israel, which "view(s) the economic domain as one of the cornerstones in their mutual relations with a view to enhance their interest in the achievement of a just, lasting and comprehensive peace. This protocol lays the groundwork for strengthening the economic base of the Palestinian side and for exercising its right of economic decision making in accordance with its own development plan and priorities" (Gaza-Jericho agreement: Annex IV, 1994). In his secondary research, Samhouri (2016) confirms that neither of these goals were achieved after 20 years of initiating this protocol (1994–2014). BK says that the impact of signing Paris Protocol is that "the Palestinian economy is a hostage of the political will of Israel".

In 2000, the second (or called Al-Aqsa) Intifada occurred<sup>9</sup>. According to Pressman (2003), the main motive for the second Intifada was because Palestinians were dissatisfied by the Oslo peace process. Palestinians expected their lives to improve in terms of freedom of movement and socioeconomic standing, but the reality on the ground did not match the expectations created by the peace agreements.

# 2006-2009: The Elections

In 2006, the Palestinian elections created an unstable internal turbulence, and the separation of Gaza from the central Palestinian legitimate state, generated two different governments in the West Bank and Gaza strip. In 2009, the Likud party won the election in Israel, which suspended the peace talks and negotiations with Palestinian leaders. The frustrated political situation between Israel and Palestinians remains at the time of writing this case, and it freezes any hope for future economic development and peace process.

BK says "the political turbulence affected us badly and we as entrepreneurs find it difficult to sustain our business, but the uprisings attracted attention to the local Palestinian industries". Storytelling was a shield against the uncertain political conditions in the Palestinian Territory, as it

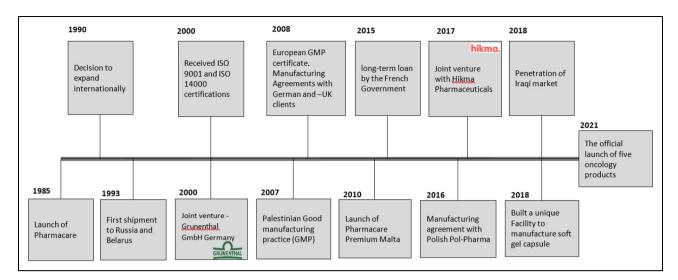


Figure 4. The launch and market development of PCP since 1985

	PCP*		Jerusalem Pharmaceu	tical Co.	Birzeit Pha Co.	rmaceutical	Beitjala Pharmaceu	ticals
Items in USD	2019	2020	2019	2020	2019	2020	2019	2020
Net Profit	1,386,322	7,133,836	5,009,285	3,667,825	9,550,642	7,375,843	1,925,570	1,052,721
Return on Assets	2.5%	11.5%	7.6%	4.9%	10.1%	7.5%	8.5%	4.4%
Basic & Diluted earnings Per Share	0.161	0.83	0.297	0.207	0.5	0.39	0.195	0.106

\*Numbers are based on data shared by the PCP in October 2021 – available in Appendix 1–4.

attracted local and global stakeholders to value these stories in extreme environment.

# COVID-19 Pandemic

The COVID-19 pandemic in 2020 added more damage to the economy and healthcare services in the Palestinian Territory. The pandemic affected the already vulnerable Palestinian economy which shrank by 2.5% in 2020 (World Bank, 2020), and increased the cost of operations for pharmaceutical industry due to measures taken to avoid cross contaminations as part of Good Manufacturing Practice (Barshikar, 2020).

#### Summary of the case and context

The pharmaceutical industry is becoming more complicated (Arden et al., 2021) due to the nature of the industry in relation to the political environment, frequent changes in the treatment protocols, globalisation of pharmaceutical companies, high costs of investment and the emergence of new diseases. The uncertain political environment has imposed, and will continue to impose, challenges on Palestinian pharmaceutical companies. Hence, some Palestinian executives visualise that the potential economic growth can be achieved only through international expansion.

BK says "working in pharmaceutical industry is like walking on hot coal; you have to keep moving otherwise you will burn yourself'. This case provides an overview on how the vision of an entrepreneur, who started a small pharmaceutical company (PCP) in 1985, was implemented and supported by investors in an uncontrollable and unpredicted political environment. PCP's differentiation strategy, in terms of product portfolio, innovation and good manufacturing practice sustained its growth and maintained its position. This strategy allowed PCP to distribute the risks, develop medicines for chronic diseases, acquire generic oncology medicines and the Good Manufacturing Practice created opportunities to expand regionally and internationally.

Despite PCP's late entry, it is ranked third in the local Palestinian market in terms of turnover<sup>10</sup>, and second in terms of return on assets. At the time of writing this case, PCP has more than 100 products, 330 employees and succeeded to launch its products in 22 different

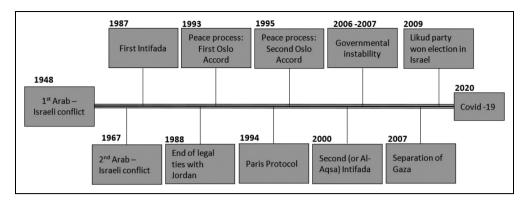


Figure 5. The Palestinian Territory since 1967

countries. The company has been developing and enjoying consistent growth in its home market (See Appendices 1–4) and it puts a strategic plan to launch five to seven new generic products per year.

#### Teaching notes and objectives

The main objective of the case is to introduce undergraduate and postgraduate students to the resilience of entrepreneurs who work in extreme environments. It highlights how entrepreneurs use storytelling to spot opportunities, attract investors and build trust in their ability and competence; for example, through attracting the Wirtz family who currently owns 26% of PCP shares in 2021. The case allows students to gain insights on the ability of entrepreneurs to sustain their performance during multiple political crises. The questions below cover the main aims of the case.

- Analyse how entrepreneurial storytelling can sustain performance during political crises and offer alternatives to overcome the frequent changes in the environment.
- Define the role of innovation in sustaining entrepreneurs' performance in an extreme environment.

#### Acknowledgements

This case was made possible through the generous cooperation of PCP. This case will only be used for academic purposes to introduce students to entrepreneurs' way of thinking about uncertain changes in the political environment and its impact on the direction of Small Medium Enterprises. The authors would like to thank Mr Bassim Khoury for his precious time and valuable insights to understand the successful growth of PCP in a highly competitive and uncertain environment.

#### **Declaration of conflicting interests**

The author(s) declared no potential conflicts of interest with respect to the research, authorship, and/or publication of this article.

#### Funding

The author(s) received no financial support for the research, authorship and/or publication of this article.

# **ORCID** iD

Radi Haloub (D) https://orcid.org/0000-0002-7645-3677

#### Notes

- 1. At the time of writing the case in 2021.
- 2. In Arabic, it is called "Dar Al Shifa for Manufacturing of Pharmaceuticals".
- Generic pharmaceuticals are me-too products, which are the medicines that can be manufactured and sold after the patents on the original drugs expire. They are usually characterized by being lower priced medicines.
- According to USAID (2019), there is very limited data on the Palestinian market for medicines.
- The global pharmaceutical companies are research-based firms that own pharmaceutical patents and distribute their products globally, such as: Pfizer, Merck, GlaxoSmithKline and Novo Nordisk.
- 6 At the time of writing this case study.
- 7 Palestinian uprising against Israel occupation of the West Bank and Gaza Strip.
- 8 Palestine Liberation Organization (PLO) became the sole legitimate representative of the Palestinian people, to become an independent Palestinian state.
- 9 Initiated by going on a provocative visit of Sharon to Haram esh-Sharif and Al Aqsa mosque, one of the holiest places in Islam, on 28 September 2000.
- 10 Based on 2020/21 results.

#### References

- Abu Rjailah M (2019) Developing Competitiveness and Increasing the Share of National Products: The Pharmaceutical Industry. Palestine Economic Policy Research Institute. Available at: https://www.mas.ps/files/server/20191104114020-1.pdf (accessed 27 January 2021).
- Aldrich HE and Fiol CM (1994) Fools rush in? The institutional context of industry creation. Academy of Management Review 19(4): 645–670.

- Aldrich HE and Martinez MA (2001) Many are called, few are chosen: An evolutionary perspective for the study of entrepreneurship. *Entrepreneurship Theory and Practice* 25(4): 41–56.
- Almi O (2012) Captive Economy: The Pharmaceutical industry and the Israeli Occupation available online [https://www.whoprofits. org/wp-content/uploads/2018/06/old/captive\_economy.pdf] accessed on 17<sup>th</sup> Dec 2021.
- Alvi FH, Prasad A and Segarra P (2019) The political embeddedness of entrepreneurship in extreme contexts: The case of the west bank. *Journal of Business Ethics* 157(1): 279–292.
- Arden NS, Fisher AC, Tyner K, et al. (2021) Industry 4.0 for pharmaceutical manufacturing: Preparing for the smart factories of the future. *International Journal of Pharmaceutics* 602: 1–8.
- Arnon A and Weinblatt J (2001) Sovereignty and economic development: The case of Israel and Palestine. *The Economic Journal* 111(472): 291–308.
- Baker T, Gedajlovic E and Lubatkin M (2005) A framework for comparing entrepreneurship processes across nations. *Journal* of International Business Studies 36(5): 492–504.
- Baker T and Nelson RE (2005) Creating something from nothing: Resource construction through entrepreneurial bricolage. *Administrative Science Quarterly* 50(3): 329–366.
- Barshikar R (2020) COVID 19 impact and new normal for pharmaceutical industry (part – I). *Journal of Generic Medicines* 16(3): 112–119.
- BBC News (2020) Explainer: Israel, annexation and the West Bank, available online [https://www.bbc.co.uk/news/worldmiddle-east-52756427] accessed on 30<sup>th</sup> Oct 2021.
- Becker TE and Kabongo JD (2020) The resilience of entrepreneurs in developing economies in *Research Handbook on Organizational Resilience*. Publisher: Elgar.
- Bruce B (2017) On the Importance of Entrepreneurial Storytelling. Forbes. Available Online [https://www.forbes. com/sites/robinbruce/2017/02/21/entrepreneurial-storytelling-1/?sh=42124cc521f1] accessed on 24<sup>th</sup> Oct 2021.
- Bruner J (1990) Acts of Meaning. Cambridge, MA: Harvard University Press.
- Cooper CL, Flint-Taylor J and Pearn M (2013) Building Resilience for Success: A Resource for Managers and Organizations, 1st edition. London, UK: Palgrave Macmillan.
- Dacin MT, Ventresca MJ and Beal BD (1999) The embeddedness of organizations: Dialogue and directions. *Journal of Management* 25(3): 317–356.
- Duchek S (2018) Entrepreneurial resilience: A biographical analysis of successful entrepreneurs. *International Entrepreneurship and Management Journal* 14(2): 429–455.
- Garud R, Schildt HA and Lant TK (2014) Entrepreneurial storytelling, future expectations, and the paradox of legitim. *Organization Science* 25(5): 1479–1492.
- Gaza-Jericho Agreement (1994) Annex IV Protocol on Economic Relations between the Government of the State of Israel and the P.L.O., representing the Palestinian people. Available at: http://www.incore.ulstac.uk/services/cds/agreements/pdf/is23. pdf (accessed 28 March 2020).
- Glaeser EL and Kerr WR (2009) Local industrial conditions and entrepreneurship: How much of the spatial distribution Can We explain? *Journal of Economics & Management Strategy* 18(3): 623–663.

- Hannah ST, Uhl-Bien M, Avolio BJ, et al. (2009) A framework for examining leadership in extreme contexts. *The Leadership Quarterly* 20: 897–919.
- Izraeli D (1997) Business ethics in the Middle East *Journal of Business Ethics* 16(14): 1555–1560.
- Keuffel E (2019) Health Finance & Access Initiative Paris Protocol Trade Regulations and Access to Medicines: a Policy Evaluation. Available online [https://pdf.usaid.gov/ pdf\_docs/PA00WCWJ.pdf] accessed on 17<sup>th</sup> Dec 2021.
- Khoury G, El-Far MT, Khoury EN, et al. (2021) Internationalisation of developing economy small and medium-sized enterprises: Social capital and learning in Palestinian pharmaceutical firms. *Journal of Small Business and Enterprise Development* 28(2): 298–316.
- Knight GA (2001) Entrepreneurship and strategy in the international SME. Journal of International Management 7(3): 155–171.
- Kock U, Sumlinski M and Qassis H (2012) West Bank and Gaza: Labor Market Trends, Growth and Unemployment. Washington, DC: International Monetary Fund. https:// www.imf.org/external/country/WBG/RR/2012/121312.pdf (accessed 28 October 2021).
- Leopardi FS (2020) The Palestinian Left and Its Decline: Loyal Opposition. Singapore: Springer Nature Singapore Pte Ltd.
- Lounsbury M and Glynn MA (2001) Cultural entrepreneurship: Stories, legitimacy and the acquisition of resources. *Strategic Management Journal* 22(6/7): 545–564.
- Lynch RL (2018) *Strategic Management*, Eighth edition. London, UK: Pearson.
- Makhool B (1999) The Pharmaceutical Industry in Palestine: Reality and Future Prospects. *Palestine Economic Policy Research Institute*. Available at: https://library.palestineeconomy. ps/public/files/server/20142511162841-1.pdf (accessed 15 February 2021).
- Manning P, Stokes P, Tarba SY, et al. (2019) Entrepreneurial stories, narratives and reading – their role in building entrepreneurial being and behaviour. *The International Journal of Entrepreneurship and Innovation* 21(3): 178–190.
- Markowska M and Lopez-Vega H (2018) Entrepreneurial storying: Winepreneurs as crafters of regional identity stories. *The International Journal of Entrepreneurship and Innovation* 19(4): 282–297.
- Martens ML, Jennings JE and Jennings PD (2007) Do the stories they tell get them the money they need? The role of entrepreneurial narratives in resource acquisition. Academy of Management Journal 50(5): 1107–1132.
- McMullen JS, Bagby RD and Palich LB (2008) Economic freedom and the motivation to engage in entrepreneurial action. *Entrepreneurship Theory and Practice* 32(5): 875–895.
- Palestinian Central Bureau of Statistics (PCBS) (2019) The labour force survey results fourth quarter (October–December, 2019) round. Available at: LF\_Q4\_2019\_AE.pdf (psa.gov.qa) (Accessed 10 March 2021).
- Palestinian Federation of Industries (PFI) (2009) The current status of the industrial sector in Palestine. Available at: https://www.ppu.edu/ppuittc/sites/default/files/The% 20Current%20Status%20of%20the%20Industrial%20Sector% 20in%20Palestine.pdf (Accessed 19 March 2021).
- Pressman J (2003) Visions in collision: What happened at camp David and Taba? *International Security* 28(2): 5–43.

- Samhouri M (2016) Revisiting the Paris protocol: Israeli-Palestinian economic relations, 1994–2014. *Middle East Journal* 70(4): 579–607.
- Seiter A (2010) A practical approach to pharmaceutical policy. The World Bank; 2010.
- Teece DJ (2018) Business models and dynamic capabilities. Long Range Planning 51(1): 40–49.
- Thomas AS and Mueller SL (2000) A case for comparative entrepreneurship: Assessing the relevance of culture. *Journal of International Business Studies* 31(2): 287–301.
- Towse A, Keuffel E, Kettler HE, et al. (2012) Drugs and vaccines for developing countries. In: Danzon PM and Nicholson S (eds) The Oxford Handbook of the Economics of the Biopharmaceutical Industry. 302–310. Oxford, UK: Oxford University Press
- Trice HM and Beyer JM (1993) *The Cultures of Work Organizations*. Englewood Cliff: Prentice-Hall.
- Whittington R, Regnér P, Angwin D, et al. (2020) Exploring Strategy, Text and Cases, 12th Edition. London, UK: Pearson
- World Bank (2013) West Bank and Gaza: Area C and the Future of the Palestinian Economy. Washington, DC: The World Bank. http://hlm.org/img/violation/Area+C+Report+Oct-13.pdf (accessed 27 October 2021).
- Yip G (1992) *Total Global Strategy*. NJ: Prentice-Hall, Englewood Cliffs.

#### **Questions and answers**

### Question One: Analyse how entrepreneurial storytelling can sustain performance during political crises and offer alternatives to overcome the frequent changes in the environment.

To answer this question, it is important to identify three points: a. the environmental analysis, b. impact of storytelling on the Palestinian context and c. the use of alternative strategies such as internationalisation strategy.

(a) The environmental analysis:

Two levels of environmental frameworks (Lynch, 2018; Whittington et al., 2020) can be used: PESTLE (Political, Economic, Social. Technological, Legal and Environmental) at Macro level, and Porter's five forces (barriers to entry, power of suppliers, power of buyers, threat of substitute and competitive rivalry) at Micro level. Students can argue how these factors interact with each other and influence entrepreneurs. In this case, the political, economic, technological and legal factors were highlighted, such as changes in the political regimes at different periods of time. The changes in the economic and legal structure were a reflection of changes in the political environment in terms of taxation, import and export and distribution of goods. Students can go an extra mile to argue economic and social gaps (Arnon and Weinblatt, 2001) between the Palestinian Territory and Israel. For example, work-permits to Palestinian labourers in Israel are becoming easier to obtain due to the high cost of labour in Israel. This will put pressure on economy and healthcare system in the Palestinian Territory that is characterised by lack of resources. The environment affects all companies that operate in the Palestinian Territory not only PCP. Moreover, the Pharmaceuticals is a very a controlled industry by the government, and stability of the legal structure is necessary to sustain the existence of these companies. Because Porter's five forces measure market attractiveness, the Palestinian local market can be argued as an unattractive market due to barriers to entry. alongside a high number of competitors and a high threat of substitutes. PCP managed to sustain its business through creating a competitive position after successful international inspections of good manufacturing practice. At this stage, the international recognition provided an opportunity for PCP to expand their business outside borders and find alternative markets for its products.

b. The use of storytelling in their reaction to volatile environment

SK and BK believed that manufacturing sector builds the economy of any country, and businesses should aim to support the local economy and serve their society. SK started in Jordan in 1962, and then moved to the West Bank. SK's entrepreneurial story is not defined as a time-line, but as a mix of lessons learned, frustrations, motivations, culminations of key moments and successes to become a powerful tool to attract investors, employees and customers (Bruce, 2017). SK's entrepreneurial story attracted international investors; and use its facilities as a gate to launch their products in the Palestinian Territory, such as, Grunenthal (Germany) and Hikma Pharmaceuticals (Jordan) as in Figure (4). This has eventually created a competitive advantage.

c. Alternative strategies to overcome the current political environment

PCP found an opportunity to penetrate the EU market and expand overseas (Yip, 1992). Students can use Yip's framework to highlight similar market needs of medicines as a motive for internationalisation. The main competitive advantage is low-cost manufacturing of medicines and competitive prices. The internationalisation strategy provided PCP access to technological aspects in manufacturing medicines in the EU, which is another motivation for international expansion. The technological acquisition (Knight, 2001) is a strategic choice that allowed PCP to operate in the EU. The expansion was regional and international as illustrated in the case. Students might discuss changes in the registration of medicines, and the ability of PCP to increase its product portfolio by manufacturing generic medicines that are no longer covered by patent rights.

# Question Two: Define the role of innovation in sustaining entrepreneurs' performance in an extreme environment?

Innovation is one of the key factors in generic pharmaceutical industry. PCP launched several products in the market with a focus on niche markets such as cancer (or oncology) medicines and medicines for chronic diseases, such as hypertension and diabetes. Manufacturing these products needs dynamic capability (See Teece, 2018) that students can discuss and analyse. Moreover, the ability of PCP to produce soft gelatine capsules created a differentiation strategy and demonstrated the dynamic capability of PCP. It is also good to include the impact of internationalisation, access to different market needs and innovativen strategy of PCP. This innovation sustained the performance of PCP. A good answer can also include diversification (Ansoff's Matrix) and a reflection on its efficient use of available resources.

# Appendices

Appendix One: Dar Al-Shifa for Manufacturing of Pharmaceuticals Public Shareholding Company, Ltd – Financial statements for the year ended 31 December 2020 (All amounts in US Dollars) Statement of financial position

	December 31		l January
	2020	2019	2019
		Restated - (Note 40)	Restated –(Note 40)
Assets			
Non-current assets			
Property, plant and equipment, net	20,578,709	19,331,328	17,517,708
Intangible assets, net	827,589	627,306	85,533
Deferred tax assets	896,716	687,639	634,066
Investment in subsidiaries	25,282,390	17,497,199	15,091,769
Investment in an associate	185,167	144,295	122,500
Financial assets at fair value through other comprehensive income	2,084,150	2,350,000	2,038,275
Total non-current assets	49,854,721	40,637,767	35,489,851
Current assets			
Goods inventory, net	8,618,751	6,751,635	6,924,647
Accounts receivable, net	5,091,226	7,226,569	7,361,506
Other current assets	1,715,381	2,955,727	2,937,979
Cash and cash equivalents	504,441	252,943	493,762
Total current assets	15,929,799	17,186,874	17,717,894
Total assets	65,784,520	57,824,641	53,207,745
Equity and liabilities			
Equity			
Share capital	8,593,868	8,593,868	8,593,868
Share premium	3,733,611	3,733,611	3,733,611
Mandatory reserve	3,723,487	2,296,720	2,129,238
Voluntary reserve	4,436,859	4,436,859	4,150,930
Fair value reserve	151,132	370,524	140,833
Land evaluation reserve	2,239,553	2,797,058	2,797,058
Reserve for financial statements translation differences	5,500,037	2,566,268	28,437
Retained earnings	13,421,436	8,353,115	8,053,672
Total equity	41,799,983	33,148,023	29,627,647
Liabilities			
Non-current liabilities			
Bank loans, long-term portion	6,939,542	8,046,236	8,957,808
Provision for end of service indemnity	3,992,321	3,945,237	3,386,657
Deferred tax liabilities	967,456	498,261	459,442
Total non-current liabilities	11,899,319	12,489,734	12,803,907
Current liabilities			
Due to banks	1,141,790	917,839	353,832
Accounts payable	6,031,572	6,650,320	6,385,600
Bank loans, short-term portion	3,001,879	2,753,370	2,716,125
Provision for income tax	584,620	276,566	145,026
Other current liabilities	1,325,357	1,588,789	1,175,608
Total current liabilities	12,085,218	12,186,884	10,776,191
Total liabilities	23,984,537	24,676,618	23,580,098
Total equity and liabilities	65,784,520	57,824,641	53,207,745

\*PCP numbers are based on data shared by the company in October 2021 and further details and notes are available on the Palestinian Security Exchange Website.

#### Appendix Two: Dar Al-Shifa for Manufacturing of Pharmaceuticals Public Shareholding Company, Ltd Financial

statements for the year ended 31 December 2020 (All amounts in US Dollars) Statement of income For the year ended 31 December 2020

	2020	2019
		Restated - (Note 40)
Net sales	18,360,465	20,411,670
Cost of sales	(9,443,614)	(13,664,660)
Gross profit	8,916,851	6,747,010
Expenses of selling, distribution and export	(2,006,571)	(2,227,123)
General and administrative expenses	(1,816,116)	(1,596,105)
Research and development expenses	(233,654)	(676,709)
Recovery of the (provision) for impairment of financial assets	80,459	(60,294)
Other revenues	82,394	75,595
Profits on foreign currency exchange differences	538,574	301,390
Operating profit	5,561,937	2,563,764
Finance expenses	(773,778)	(821,764)
Company's share of the results of the associate's businesses	28,114	Ì I,098
Profits on revaluation of investment in the subsidiary through the statement of income	3,307,338	-
Net profit for the year before income tax	8,123,611	1,753,098
Tax expense	(989,775)	(366,776)
Net profit for the year	7,133,836	Ì,386,322
Basic earnings per share for the Company's shareholders	0.83	0.161

Statement of comprehensive income For the year ended 31 December 2020

	2020	2019
Net profit for the year	7,133,836	Restated –(Note 40) 1,386,322
Comprehensive income:	7,135,050	1,300,322
Items that may be reclassified to the statement of income in subsequent periods:		
Foreign currency translation differences	2,933,769	2,537,831
Items will not be reclassified to the statement of income in subsequent periods:		
Land revaluation reserve	(557,505)	-
Change in fair value - financial assets through other comprehensive income	(170,625)	283,738
Comprehensive income for the year	2,205,639	2,821,569
Total comprehensive income for the year	9,339,475	4,207,891
Basic earnings per share for the Company's shareholders	1.087	0.490

\* PCP numbers are based on data shared by the company in October 2021 and further details and notes are available on the Palestinian Security Exchange Website.

tion translation Retained Earnings (732 35,233 6,204,945 574) (6796) 8,053,672 6,204,945 6,204,945 6,204,945 6,204,945 6,204,945 6,204,945 2,537,831 1,848,727 8,053,672 2,37,831 1,386,322 2,537,831 1,386,322 2,537,831 1,386,322 2,537,831 1,386,322 2,537,831 1,386,322 2,537,831 1,386,322 2,537,831 1,386,322 2,537,831 1,386,322 2,536,268 8,353,115 (167,482) - 2 2,556,268 8,353,115 (285,929) - 2 2,566,268 8,353,115 (285,929) - 2 2,537,63 2,556,268 8,353,115 (285,929) - 2 2,556,268 8,353,115 (285,929) - 2 2,54,047 - 2 2,556,268 8,353,115 (285,929) - 2 2,556,268 8,353,115 (285,929) - 2 2,556,268 8,353,115 (285,929) - 2 2,556,268 8,353,115 (285,929) - 2 2,556,268 8,353,115 (285,929) - 2 2,556,268 8,353,115 (285,929) - 2 2,533,115 (285,929) - 2 2,556,268 8,353,115 (285,929) - 2 2,556,268 8,353,115 (285,929) - 2 2,556,268 8,353,115 (285,929) - 2 2,556,268 8,353,115 (285,929) - 2 2,556,268 8,353,115 (285,929) - 2 2,556,268 8,353,115 (285,929) - 2 2,556,268 8,353,115 (285,929) - 2 2,556,268 8,353,115 (285,929) - 2 2,556,268 8,353,115 (285,929) - 2 2,556,268 8,353,115 (285,929) - 2 2,556,268 8,353,115 (285,929) - 2 2,556,268 8,353,115 (285,929) - 2 2,556,268 8,353,115 (285,929) - 2 2,556,268 8,353,115 (285,929) - 2 2,556,268 8,353,115 (285,929) - 2 2,556,268 8,353,115 (285,929) - 2 2,556,268 8,353,115 (285,929) - 2 2,556,268 8,353,115 (285,928 8,353,115 (285,928 8,353,115 (285,928 8,353,115 (285,928 8,353,115 (285,928 8,353,115 (285,928 8,353,115 (285,928 8,353,115 (285,928 8,353,115 (285,928 8,353,115 (285,928 8,353,115 (285,928 8,353,115 (285,928 8,353,115 (285,928 8,353,115 (285,928 8,353,115 (285,928 8,353,115 (285,929 8,353,115 (285,928 8,353,1								Reserve for financial		
3,373,611 $2,129,238$ $4,150,930$ $3,787,732$ $35,233$ $6,204,945$ $5,93,866$ $3,733,611$ $2,129,238$ $4,150,930$ $140,333$ $990,674$ $(6,796)$ $1948,372$ $5,333,816$ $2,129,238$ $4,150,930$ $140,333$ $2,97,058$ $28,437$ $8053,672$ $2,2,2,2,23$ $2,129,238$ $4,150,930$ $140,333$ $2,97,058$ $28,437$ $8053,672$ $2,2,2,2,2,3,2,33$ $2,297,058$ $2,337,331$ $1,386,322$ $2,337,331$ $1,386,322$ $2,2,2,2,3,33$ $2,2,2,2,33$ $2,2,37,331$ $2,38,322$ $2,337,331$ $1,386,322$ $2,2,2,2,3,334$ $2,2,2,2,333$ $2,2,37,331$ $2,38,32,32$ $2,327,331$ $1,386,322$ $2,2,2,2,3,334$ $2,2,2,2,333$ $2,2,37,331$ $1,386,322$ $2,32,3334$ $2,2,2,2,3,334$ $2,2,37,334$ $2,2,37,334$ $2,323,334$ $2,32,334$ $2,2,2,2,3,334$ $2,2,37,334$ $2,2,37,334$ $2,2,37,334$ $2,32,34,34$ $2,2,3,3,34,4$ $2,2,37,343$ <th></th> <th>Share capital</th> <th>Share premium</th> <th>Mandatory reserve</th> <th>Voluntary reserve</th> <th>Fair value reserve</th> <th>Land evaluation reserve</th> <th>statements translation differences</th> <th>Retained Earnings</th> <th>Total equity</th>		Share capital	Share premium	Mandatory reserve	Voluntary reserve	Fair value reserve	Land evaluation reserve	statements translation differences	Retained Earnings	Total equity
8:593,868         ::733,611         :.129,238         :.10,333         :.797,058         :.690,674)         :6795)         :805,627           1         ::	Balance as of I January 2019 before	8,593,868	3,733,611	2,129,238	4,150,930		3,787,732	35,233	6,204,945	28,635,557
<td>restatement</td> <td></td> <td></td> <td></td> <td></td> <td></td> <td></td> <td></td> <td></td> <td></td>	restatement									
B.5934668         3.733611         2.1797238         4.150930         140333         2.797/058         2.8437         B0054672           -         -         -         283.738         -         -         -         -           -         -         -         283.738         -         2537.831         1,386,322           -         -         -         283.738         -         2,537.831         1,386,322           -         -         -         -         2,537.831         1,386,322         -           -         -         -         2,837.38         -         2,537.831         1,386,322           -         -         -         -         2,837.38         -         -         -           -         -         -         -         2,837.38         -         -         -           -         -         -         -         -         -         -         -         -         -           -         -         -         -         -         -         -         -         -           -         -         -         -         -         -         -         -         -         - </td <td>Restatements of prior years - (Note 40)</td> <td></td> <td></td> <td></td> <td></td> <td>140,833</td> <td>(990,674)</td> <td>(6796)</td> <td>1,848,727</td> <td>992,090</td>	Restatements of prior years - (Note 40)					140,833	(990,674)	(6796)	1,848,727	992,090
	Restated balance as at I January 2019	8,593,868	3,733,611	2,129,238	4,150,930	140,833	2,797,058	28,437	8,053,672	29,627,647
	Items of other comprehensive									
$\begin{array}{cccccccccccccccccccccccccccccccccccc$	income									
$\begin{array}{cccccccccccccccccccccccccccccccccccc$	Net profit for the year	ı	ı	ı			ı		I,386,322	l,386,322
- $   -$ <td>Change in the financial assets reserve at</td> <td></td> <td>ı</td> <td></td> <td></td> <td>283,738</td> <td>·</td> <td></td> <td>ı</td> <td>283,738</td>	Change in the financial assets reserve at		ı			283,738	·		ı	283,738
$\cdot$	fair value through statement of other									
$\cdot$	comprehensive income									
·         ·	Change in the financial statement		ı		,	,		2,537,831		2,537,831
$\begin{array}{cccccccccccccccccccccccccccccccccccc$	translation differences reserve									
- $  (54,047)$ $  54,047$ $   (54,047)$ $ (54,047)$ $ 54,047$ $     (54,047)$ $  (54,047)$ $        (54,047)$ $ (54,047)$ $ (54,048)$ $ (54,048)$ $ (54,048)$ $ (54,048)$ $ (54,048)$ $ (54,048)$ $ (54,048)$ $ (54,048)$ $ (54,048)$ $ (54,048)$ $ (54,048)$ $ (54,048)$ $ (54,048)$ $ (54,048)$ $ (54,048)$ $ (54,048)$ $ (54,048)$ $  (54,048)$ $                     -$ </td <td>Net of other comprehensive</td> <td>ı</td> <td>ı</td> <td></td> <td></td> <td>283,738</td> <td></td> <td>2,537,831</td> <td>1,386,322</td> <td>4,207,891</td>	Net of other comprehensive	ı	ı			283,738		2,537,831	1,386,322	4,207,891
$ \begin{array}{cccccccccccccccccccccccccccccccccccc$	income for the year									
-         -	Profits on sale of financial investments at		ı	ı	ı	(54,047)			54,047	
-         -	fair value through the statement of									
·         ·	other comprehensive income to									
$\begin{array}{cccccccccccccccccccccccccccccccccccc$	retained earnings									
- $   -$	Transferred to mandatory reserve	ı	ı	l 67,482	ı	ı	ı		(167,482)	
-         -         -         -         -         -         -         (687,515)         (713,33,316)         (713,33,326)         (713,33,326)         (713,33,326)         (713,33,326)         (713,33,326)         (713,33,326)         (713,33,326)         (713,33,326)         (713,33,326)         (713,33,326)         (713,33,326)         (713,33,326)         (713,33,326)         (713,33,326)         (713,33,326)         (713,33,326)         (71	Transferred to voluntary reserve		ı		285,929	ı			(285,929)	
8,593,868       3,733,611       2,296,720       4,436,859       370,524       2,797,058       2,566,268       8,353,115         8,593,868       3,733,611       2,296,720       4,436,859       370,524       2,797,058       2,566,268       8,353,115         -       -       -       -       -       7,133,836       8,353,115         -       -       -       -       -       7,133,836       8,353,115         -       -       -       -       -       1,10,625       2,797,058       2,566,268       8,353,115         -       -       -       -       -       -       -       1,133,836       -         -       -       -       -       -       -       -       -       -         -       -       -       -       -       -       -       -       -         -       -       -       -       -       -       -       -       -         -       -       -       -       -       -       -       -       -       -         -       -       -       -       -       -       -       -       -       -       - <t< td=""><td>Dividends distributed (Note 16)</td><td></td><td>ı</td><td>ı</td><td></td><td>ı</td><td></td><td></td><td>(687,515)</td><td>(687,515)</td></t<>	Dividends distributed (Note 16)		ı	ı		ı			(687,515)	(687,515)
8,593,868       3,733,611       2,296,720       4,436,859       370,524       2,797,058       2,566,268       8,353,115         -       -       -       -       -       -       7,133,836         -       -       -       -       -       7,133,836         -       -       -       -       7,133,836         -       -       -       (170,625)       -       -         -       -       -       -       -       -         -       -       -       (170,625)       -       2,933,769       7,133,836         -       -       -       -       -       -       -       -       -         -       -       -       -       -       -       -       -       -         -       -       -       -       -       -       -       -       -         -       -       -       -       -       -       -       -       -       -       -       -       -         -       -       -       -       -       -       -       -       -       -       -       -       -       -       - <td>Balance as at 31 December 2019</td> <td>8,593,868</td> <td>3,733,611</td> <td>2,296,720</td> <td>4,436,859</td> <td>370,524</td> <td>2,797,058</td> <td>2,566,268</td> <td>8,353,115</td> <td>33,148,023</td>	Balance as at 31 December 2019	8,593,868	3,733,611	2,296,720	4,436,859	370,524	2,797,058	2,566,268	8,353,115	33,148,023
-       -       -       -       7,133,836       7         -       -       -       -       7,133,836       7         -       -       -       (170,625)       -       -       7,133,836         -       -       -       -       (170,625)       -       -       -       -         -       -       -       -       -       (170,625)       557,505)       -       -       -       -         -	Balance as of I January 2020	8,593,868	3,733,611	2,296,720	4,436,859	370,524	2,797,058	2,566,268	8,353,115	33,148,023
-       -       -       -       7,133,836       7         -       -       -       -       7,133,836       7         -       -       -       (170,625)       -       -       -       7,133,836         -       -       -       -       (170,625)       -       -       -       -       -       -       -         -	Items of other comprehensive									
-       -       -       -       7,133,836       7         -       -       -       (170,625)       -       -       7,133,836       7         -       -       -       (170,625)       -       -       -       -       -       -         -       -       -       -       (170,625)       (557,505)       -	income									
(170,625)	Net profit for the year								7,133,836	7,133,836
other	Change in the financial assets reserve at					(170,625)				(170,625)
(557,505)	fair value through statement of other									
(557,505) (51,505)	comprehensive income									
2,933,769 - 2 (170,625) (557,505) 2,933,769 7,133,836 9 ents at (48,767) 48,767 -	Land revaluation reserve				ı		(557,505)	•		(557,505)
(170,625) (557,505) 2,933,769 7,133,836 9 (48,767) 48,767 -	Change in the financial statement		ı					2,933,769		2,933,769
(170,625) (557,505) 2,933,769 7,133,836 9 (48,767) 48,767 -	translation differences reserve									
(48,767) 48,767 -	Net of other comprehensive					(170,625)	(557,505)	2,933,769	7,133,836	9,339,475
(48,767) 48,767 -	income for the year									
	Profits on sale of financial investments at					(48,767)			48,767	
										(continued)

Appendix Three: Statement of changes in equity For the year ended 31 December 2020

							Reserve for financial	ial	
						Land	statements		
	Share	Share	Mandatory	Voluntary	Fair value	evaluation	translation	Retained	
	capital	premium	reserve	reserve	reserve	reserve	differences	Earnings	Total equity
fair value through the statement of									
other comprehensive income to									
retained earnings									
Transferred to mandatory reserve			l,426,767	•	•	•		(1,426,767)	
Transferred to voluntary reserve								•	
Dividends distributed (Note 16)								(687,515)	(687,515)
Balance as at 31 December 2020	8,593,868	3,733,611	8,593,868 3,733,611 3,723,487	4,436,859 151,132	151,132	2,239,553 5,500,037	5,500,037	13,421,436	41,799,983
* DD numbers are bread an data charad by the company in October 2021 and further details and notes are available on the Poloetinian Society. Evenance Weheim	the company in	Octobor 2021	finther details	c ore set or or o	odt on oldeliow	Dalactinian Cocurity	v Evchando Micheito		

Appendix Three: Continued.

\* PCP numbers are based on data shared by the company in October 2021 and further details and notes are available on the Palestinian Security Exchange Website.

Appendix Four: Dar Al-Shifa for Manufacturing of Pharmaceuticals Public Shareholding Company Ltd - Financial

statements for the year ended 31 December 2020 (All amounts in US Dollars)

Notes to the financial statements

Statement of cash flows For the year ended 31 December 2020

	2020	2019
Cash flows from operating activities		
Net profit for the year before income tax	8,123,611	1,753,098
Adjustments for:		
Depreciation of property, plant and equipment	1,119,482	1,097,099
Amortisation of intangible assets	28,251	27,244
(Recovery) provision for impairment of financial assets	(80,459)	60,294
Finance expenses	773,778	821,764
Damaged and obsolete goods expense	290,951	-
Profits on revaluation of investment in the subsidiary through the statement of income	(3,307,338)	-
Loss of sale of property, plant and equipment	34,350	25,949
Group's share of the results of the associate's businesses	(28,114)	(11,098)
Provision for end of service indemnity	278,870	427,328
Cash flows from operating activities before changes in working capital	7,233,382	4,201,678
Accounts receivable	2,218,898	75,805
Goods stock	(2,158,067)	173,012
Other current assets	1,240,346	(17,748)
Accounts payable	(618,748)	264,720
Other current liabilities	(73,542)	146,666
Cash flows from operating activities before taxes and severance indemnities paid	7,842,269	4,844,133
Paid tax	(354,953)	(252,525)
Compensations paid to employees	(511,464)	(163,145)
Net cash from operating activities	6,975,852	4,428,463
Cash flows from investing activities		
Purchases of property, plant and equipment	(1,690,408)	(1,494,809)
Investment in subsidiaries	(2,937,867)	(1,130,315)
Proceed from sale of property, plant and equipment	2372	3942
Purchase of financial assets at fair value through other comprehensive income	-	(115,025)
Sale of financial assets at fair value through other comprehensive income	250,000	250,000
Purchase of intangible assets	(183,462)	(565,466)
Net cash used in investing activities	(4,559,365)	(3,051,673)
Cash flows from financing activities		
Due to banks	223,951	564,007
Bank loans	(858,185)	(874,327)
Cash dividends	(877,405)	(421,000)
Finance expenses paid	(773,778)	(821,764)
Net cash used in financing activities	(2,285,417)	(1,553,084)
Net change in cash and cash equivalents	131,070	(176,294)
Financial statements translation differences	123,988	(63,160)
Cash and cash equivalents, beginning of the year	256,280	495,734
Cash and cash equivalents, end of the year	511,338	256,280

\* PCP numbers are based on data shared by the company in October 2021 and further details and notes are available on the Palestinian Security Exchange Website.